


STATE OF OKLAHOMA OFFICE OF THE STATE AUDITOR & INSPECTOR

M N G

OKLAHOMA HORSE RACING COMMISSION STATISTICAL AUDIT REPORT OF GAMING OPERATIONS

BLUE RIBBON DOWNS RACINO, WILL ROGERS DOWNS AND REMINGTON PARK

JUNE 2006



JEFF A. McMahan, CFE Oklahoma State Auditor & Inspector OKLAHOMA HORSE RACING COMMISSION
STATISTICAL REPORT OF GAMING OPERATIONS
BLUE RIBBON DOWNS RACINO, WILL ROGERS DOWNS
AND REMINGTON PARK
JUNE 2006

This publication is printed and issued by the State Auditor and Inspector as authorized by 74 O.S. 2001, § 212 and 74 O.S. 2001, § 3105. Forty copies have been prepared and distributed at a cost of \$81.95. Copies have been deposited with the Publications Clearinghouse of the Oklahoma Department of Libraries.



Jeff A. McMahan State Auditor and Inspector

July 18, 2006

TO THE MEMBERS OF THE OKLAHOMA HORSE RACING COMMISSION

Transmitted herewith is the Statistical Report of Gaming Operations for Blue Ribbon Downs Racino, Will Rogers Downs and Remington Park for the month of June 2006, which is the result of our monitoring and data accumulation.

We wish to take this opportunity to express our appreciation for the assistance and cooperation extended to our office during this time.

The Office of the State Auditor and Inspector is committed to serve the public interest by providing independent oversight by issuing reports that serve as a management tool to the state. Our goal is to ensure a government, which is accountable to the people of the State of Oklahoma.

Sincerely,

State Auditor and Inspector

OKLAHOMA HORSE RACING COMMISSION STATISTICAL REPORT OF GAMING OPERATIONS BLUE RIBBON DOWNS RACINO, WILL ROGERS DOWNS AND REMINGTON PARK FOR THE MONTH OF JUNE 2006

TABLE OF CONTENTS

	Page
STATE AUDITOR AND INSPECTOR LETTER	
STATISTICAL REPORT OF GAMING OPERATIONS	



Jeff A. McMahan State Auditor and Inspector

TO THE MEMBERS OF THE OKLAHOMA HORSE RACING COMMISSION

We compiled the information presented in this report from the statistical data obtained from the gaming vendors and licensees located at Blue Ribbon Downs Racino, Will Rogers Downs and Remington Park for the month of June 2006.

We were not engaged to perform an audit in accordance with generally accepted auditing standards, the objective of which would be the expression of an opinion on specified elements or accounts. Accordingly, we do not express such an opinion. This report relates only to the procedures specified above and does not extend to any financial statements of the racetracks or racinos taken as a whole.

In planning and performing these procedures, we considered the internal control structure of the gaming departments; however, our procedures were substantially less in scope than the procedures we would have applied if we had been engaged to express an opinion on the internal controls. Accordingly, we do not express an opinion on their internal control structure.

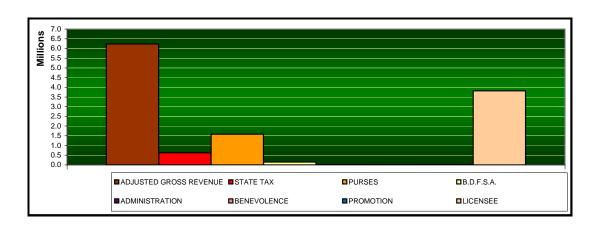
Sincerely,

July 13, 2006

State Auditor and Inspector

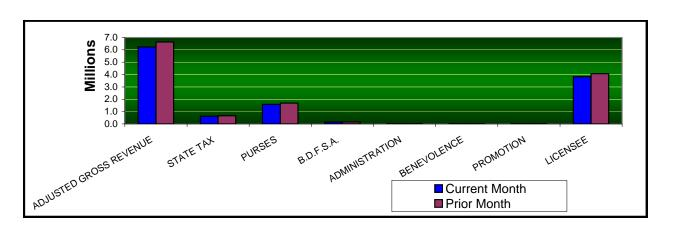
OKLAHOMA STATE AUDITOR & INSPECTOR GAMING AT OKLAHOMA HORSE RACING TRACKS JUNE 2006

	TOTAL	BLUE RIBBON	WILL ROGERS	REMINGTON
Coming Days This Month	<u>TOTAL</u> 90	<u>DOWNS</u> 30	DOWNS 30	<u>PARK</u> 30
Gaming Days This Month Opening Date	90	10/17/05	12/09/05	11/21/05
Opening Date		10/17/05	12/09/05	11/21/05
Adjusted Gross Revenue	\$6,234,056.32	<u>\$525,478.45</u>	\$1,053,487.63	\$4,655,090.24
State Tax				
Higher Education Trust Fund	74,808.68	6,305.74	12,641.85	55,861.09
Education Reform	548,596.95	46,242.10	92,706.91	409,647.94
Purse Fund				
<u>Purses</u>				
Thoroughbred	775,169.04	52,317.95	104,887.86	617,963.23
Quarterhorse	713,372.71	52,317.95	104,887.86	556,166.90
Paint & Appaloosa	96,730.95	11,626.21	23,308.41	61,796.33
Breeding Development Fund				
Special Account				
Thoroughbred	78,830.75	5,320.47	10,666.56	62,843.72
Quarterhorse	72,546.39	5,320.47	10,666.56	56,559.36
Paint & Appaloosa	9,837.04	1,182.33	2,370.35	6,284.36
<u>Administration</u>				
Thoroughbred	8,758.96	591.16	1,185.17	6,982.63
Quarterhorse	8,060.69	591.16	1,185.17	6,284.36
Paint & Appaloosa	1,093.03	131.38	263.38	698.27
<u>Benevolence</u>				
Thoroughbred	4,379.50	295.58	592.59	3,491.33
Quarterhorse	4,030.36	295.58	592.59	3,142.19
Paint & Appaloosa	546.50	65.68	131.69	349.13
<u>Promotions</u>				
Thoroughbred	8,758.96	591.16	1,185.17	6,982.63
Quarterhorse	8,060.69	591.16	1,185.17	6,284.36
Paint & Appaloosa	1,093.03	131.38	263.38	698.27
Licensee	\$3,819,382.09	\$341,560.99	\$684,766.96	\$2,793,054.14



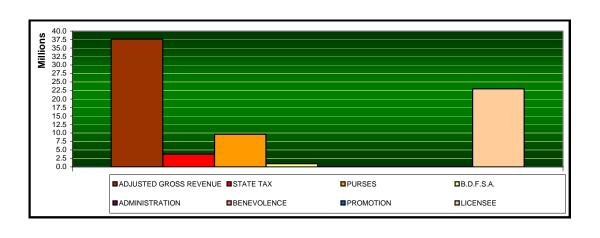
OKLAHOMA STATE AUDITOR & INSPECTOR GAMING AT OKLAHOMA HORSE RACING TRACKS JUNE 2006

	T0T41	PRIOR	%	PRIOR	%
Gaming Days	<u>TOTAL</u> 90	<u>MONTH</u> 93	<u>CHANGE</u> -3,23%	<u>YEAR</u> 0	CHANGE 0.00%
Opening Date	00	00	0.2070	Ü	0.0070
, 3					
Adjusted Gross Revenue	\$6,234,056.32	\$6,640,571.92	-6.12%	\$0.00	0.00%
State Tax					
Higher Education Trust Fund	74,808.68	79,686.87	-6.12%	0.00	0.00%
Education Reform	548,596.95	584,370.35	-6.12%	0.00	0.00%
Purse Fund					
<u>Purses</u>					
Thoroughbred	775,169.04	825,993.46	-6.15%	0.00	0.00%
Quarterhorse	713,372.71	760,056.86	-6.14%	0.00	0.00%
Paint & Appaloosa	96,730.95	102,964.91	-6.05%	0.00	0.00%
Breeding Development Fund					
Special Account					
Thoroughbred	78,830.75	83,999.33	-6.15%	0.00	0.00%
Quarterhorse	72,546.39	77,293.92	-6.14%	0.00	0.00%
Paint & Appaloosa	9,837.04	10,471.01	-6.05%	0.00	0.00%
<u>Administration</u>					
Thoroughbred	8,758.96	9,333.25	-6.15%	0.00	0.00%
Quarterhorse	8,060.69	8,588.21	-6.14%	0.00	0.00%
Paint & Appaloosa	1,093.03	1,163.45	-6.05%	0.00	0.00%
<u>Benevolence</u>					
Thoroughbred	4,379.50	4,666.63	-6.15%	0.00	0.00%
Quarterhorse	4,030.36	4,294.11	-6.14%	0.00	0.00%
Paint & Appaloosa	546.50	581.72	-6.05%	0.00	0.00%
<u>Promotions</u>					
Thoroughbred	8,758.96	9,333.25	-6.15%	0.00	0.00%
Quarterhorse	8,060.69	8,588.21	-6.14%	0.00	0.00%
Paint & Appaloosa	1,093.03	1,163.45	-6.05%	0.00	0.00%
Licensee	\$3,819,382.09	\$4,068,022.93	-6.11%	\$0.00	0.00%



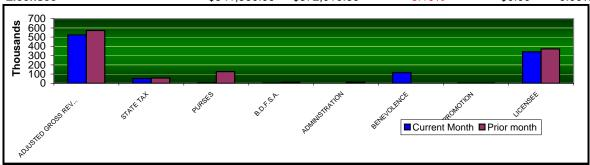
OKLAHOMA STATE AUDITOR & INSPECTOR GAMING AT OKLAHOMA HORSE RACING TRACKS CALENDAR 2006

		BLUE RIBBON	WILL ROGERS	REMINGTON
	<u>TOTAL</u>	DOWNS	DOWNS	<u>PARK</u>
Gaming Days This Year	543	181	181	181
Opening Date		10/17/05	12/09/05	11/21/05
Adjusted Gross Revenue	\$37,645,966.73	\$2,878,673.49	<u>\$5,487,638.18</u>	\$29,279,655.06
State Tax				
Higher Education Trust Fund	451,744.48	34,544.08	65,844.53	351,355.87
Education Reform	3,312,792.81	253,323.27	482,859.89	2,576,609.65
Purse Fund				
<u>Purses</u>				
Thoroughbred	4,719,785.98	286,607.94	546,303.83	3,886,874.21
Quarterhorse	4,331,098.57	286,607.94	546,303.83	3,498,186.80
Paint & Appaloosa	573,778.93	63,690.65	121,400.86	388,687.42
Breeding Development Fund				
Special Account				
Thoroughbred	479,978.23	29,146.57	55,556.32	395,275.34
Quarterhorse	440,450.72	29,146.57	55,556.32	355,747.83
Paint & Appaloosa	58,350.39	6,477.01	12,345.86	39,527.52
<u>Administration</u>				
Thoroughbred	53,330.88	3,238.50	6,172.91	43,919.47
Quarterhorse	48,938.93	3,238.50	6,172.91	39,527.52
Paint & Appaloosa	6,483.41	719.68	1,371.77	4,391.96
<u>Benevolence</u>				
Thoroughbred	26,665.47	1,619.25	3,086.47	21,959.75
Quarterhorse	24,469.49	1,619.25	3,086.47	19,763.77
Paint & Appaloosa	3,241.69	359.83	685.88	2,195.98
<u>Promotions</u>				
Thoroughbred	53,327.88	3,238.50	6,169.91	43,919.47
Quarterhorse	48,935.93	3,238.50	6,169.91	39,527.52
Paint & Appaloosa	6,483.41	719.68	1,371.77	4,391.96
Licensee	\$23,006,109.53	\$1,871,137.77	\$3,567,178.74	\$17,567,793.02



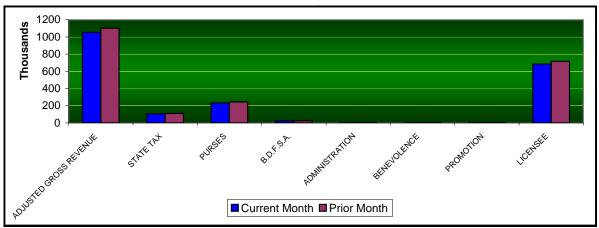
OKLAHOMA STATE AUDITOR & INSPECTOR GAMING AT OKLAHOMA HORSE RACING TRACKS JUNE 2006

Blue Ribbon Downs	CURRENT MONTH	PRIOR MONTH	% CHANGE	PRIOR YEAR	% CHANGE
Gaming Days Opening Date	30 10/17/2005	31	-3.23%	0	0.00%
Adjusted Gross Revenue	\$525,478.45	\$572,323.67	-8.19%	\$0.00	0.00%
State Tax					
Higher Education Trust Fund	6,305.74	6,867.88	-8.19%	0.00	0.00%
Education Reform	46,242.10	50,364.49	-8.19%	0.00	0.00%
Purse Fund					
Purses					
Thoroughbred	52,317.95	56,981.98	-8.19%	0.00	0.00%
Quarterhorse	52,317.95	56,981.98	-8.19%	0.00	0.00%
Paint & Appaloosa	11,626.21	12,662.66	-8.19%	0.00	0.00%
Breeding Development Fund					
Special Account					
Thoroughbred	5,320.47	5,794.78	-8.19%	0.00	0.00%
Quarterhorse	5,320.47	5,794.78	-8.19%	0.00	0.00%
Paint & Appaloosa	1,182.33	1,287.73	-8.18%	0.00	0.00%
Administration					
Thoroughbred	591.16	643.86	-8.19%	0.00	0.00%
Quarterhorse	591.16	643.86	-8.19%	0.00	0.00%
Paint & Appaloosa	131.38	143.08	-8.18%	0.00	0.00%
Benevolence					
Thoroughbred	295.58	321.93	-8.19%	0.00	0.00%
Quarterhorse	295.58	321.93	-8.19%	0.00	0.00%
Paint & Appaloosa	65.68	71.54	-8.19%	0.00	0.00%
<u>Promotions</u>					
Thoroughbred	591.16	643.86	-8.19%	0.00	0.00%
Quarterhorse	591.16	643.86	-8.19%	0.00	0.00%
Paint & Appaloosa	131.38	143.08	-8.18%	0.00	0.00%
Licensee	\$341,560.99	\$372,010.39	-8.19%	\$0.00	0.00%
700					



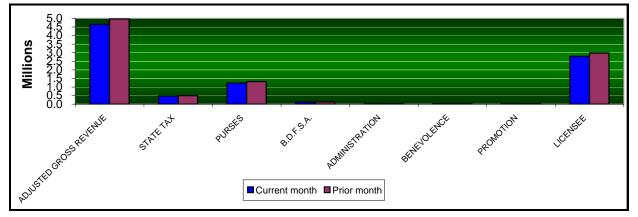
OKLAHOMA STATE AUDITOR & INSPECTOR GAMING AT OKLAHOMA HORSE RACING TRACKS JUNE 2006

Will Rogers Downs	CURRENT	PRIOR	%	PRIOR	%
Gaming Days	<u>MONTH</u> 30	<u>MONTH</u> 31	<u>CHANGE</u> -3.23%	<u>YEAR</u> 0	0.00%
Opening Date	12/09/05	31	-3.2370	O	0.0070
Opening Date	12/03/03				
Adjusted Gross Revenue	\$1,053,487.63	\$1,101,272.11	-4.34%	\$0.00	0.00%
State Tax					
Higher Education Trust Fund	12,641.85	13,215.27	-4.34%	0.00	0.00%
Education Reform	92,706.91	96,911.95	-4.34%	0.00	0.00%
Duras Fund					
Purse Fund _ Purses					
Thoroughbred	104,887.86	109,645.40	-4.34%	0.00	0.00%
Quarterhorse	104,887.86	109,645.40	-4.34 <i>%</i> -4.34%	0.00	0.00%
Paint & Appaloosa	23,308.41	24,365.65	-4.34%	0.00	0.00%
Breeding Development Fund	23,300.41	24,303.03	-4.04/0	0.00	0.0078
Special Account					
Thoroughbred	10,666.56	11,150.38	-4.34%	0.00	0.00%
Quarterhorse	10,666.56	11,150.38	-4.34%	0.00	0.00%
Paint & Appaloosa	2,370.35	2,477.86	-4.34%	0.00	0.00%
Administration	_,	_,			
Thoroughbred	1,185.17	1,238.93	-4.34%	0.00	0.00%
Quarterhorse	1,185.17	1,238.93	-4.34%	0.00	0.00%
Paint & Appaloosa	263.38	275.32	-4.34%	0.00	0.00%
Benevolence					
Thoroughbred	592.59	619.47	-4.34%	0.00	0.00%
Quarterhorse	592.59	619.47	-4.34%	0.00	0.00%
Paint & Appaloosa	131.69	137.66	-4.34%	0.00	0.00%
<u>Promotions</u>					
Thoroughbred	1,185.17	1,238.93	-4.34%	0.00	0.00%
Quarterhorse	1,185.17	1,238.93	-4.34%	0.00	0.00%
Paint & Appaloosa	263.38	275.32	-4.34%	0.00	0.00%
Licensee	\$684,766.96	\$715,826.86	-4.34%	\$0.00	0.00%



OKLAHOMA STATE AUDITOR & INSPECTOR GAMING AT OKLAHOMA HORSE RACING TRACKS JUNE 2006

Remington Park	CURRENT	PRIOR	%	PRIOR	%
Gaming Days Opening Date	MONTH 30 11/21/05	<u>MONTH</u> 31	<u>CHANGE</u> -3.23%	YEAR 0	0.00%
Adjusted Gross Revenue	\$4,655,090.24	\$4,966,976.14	-6.28%	0.00	0.00%
State Tax					
Higher Education Trust Fund	55,861.09	59,603.72	-6.28%	0.00	0.00%
Education Reform	409,647.94	437,093.91	-6.28%	0.00	0.00%
Purse Fund					
Purses					
Thoroughbred	617,963.23	659,366.08	-6.28%	0.00	0.00%
Quarterhorse	556,166.90	593,429.48	-6.28%	0.00	0.00%
Paint & Appaloosa	61,796.33	65,936.60	-6.28%	0.00	0.00%
Breeding Development Fund					
Special Account					
Thoroughbred	62,843.72	67,054.17	-6.28%	0.00	0.00%
Quarterhorse	56,559.36	60,348.76	-6.28%	0.00	0.00%
Paint & Appaloosa	6,284.36	6,705.42	-6.28%	0.00	0.00%
<u>Administration</u>					
Thoroughbred	6,982.63	7,450.46	-6.28%	0.00	0.00%
Quarterhorse	6,284.36	6,705.42	-6.28%	0.00	0.00%
Paint & Appaloosa	698.27	745.05	-6.28%	0.00	0.00%
<u>Benevolence</u>					
Thoroughbred	3,491.33	3,725.23	-6.28%	0.00	0.00%
Quarterhorse	3,142.19	3,352.71	-6.28%	0.00	0.00%
Paint & Appaloosa	349.13	372.52	-6.28%	0.00	0.00%
<u>Promotions</u>					
Thoroughbred	6,982.63	7,450.46	-6.28%	0.00	0.00%
Quarterhorse	6,284.36	6,705.42	-6.28%	0.00	0.00%
Paint & Appaloosa	698.27	745.05	-6.28%	0.00	0.00%
Licensee	\$2,793,054.14	\$2,980,185.68	-6.28%	\$0.00	0.00%





OFFICE OF THE STATE AUDITOR & INSPECTOR 2300 NORTH LINCOLN BOULEVARD, ROOM 100 OKLAHOMA CITY, OKLAHOMA 73105-4896 405-521-3495

WWW.SAI.STATE.OK.US